# UNIVERSITY OF JOENSUU DEPARTMENT OF COMPUTER SCIENCE Report Series A

# Data reduction of large vector graphics

Alexander Kolesnikov and Pasi Fränti

Report A-2003-2

ACM G.1.2

ISSN 0789-7316 ISBN 952-458-311-9

# Data reduction of large vector graphics

#### Alexander Kolesnikov and Pasi Fränti

Department of Computer Science, University of Joensuu, Joensuu, Finland koles@cs.joensuu.fi, franti@cs.joensuu.fi

#### **Abstract**

Fast algorithm for joint near-optimal approximation of multiple polygonal curves is proposed. It is based on iterative reduced search dynamic programming introduced earlier for the *min-e problem* of a single polygonal curve. The proposed algorithm jointly optimizes the number of line segments allocated to the different individual curves, and the approximation of the curves by the given number of segments. Trade-off between time and optimality is controlled by the breadth of the search, and by the numbers of iterations applied.

**Keywords**: polygonal approximation, multi-object, dynamic programming, min- $\epsilon$  problem, data reduction, compression.

Statistics: 19 pages, 10 figures, 2 tables, 6700 words, 35000 characters.

# 1. Introduction

Approximation of *polygonal curves* is classical problem in image processing, pattern recognition, computer graphics, digital cartography, and vector data processing. Optimal approximation of a single polygonal curve can be solved by methods from graph theory [1-5], dynamic programming [6-12], or A\*-search [13,14] in  $O(N^2)$ – $O(N^3)$  time where N is the number of vertices in the input curve.

A faster but sub-optimal heuristics also exist with time complexities of O(N)– $O(N^2)$  [15, 16]. Heuristic approaches for the approximation problem includes *split* [17-19], merge [20, 21], split-and-merge [22, 23], dominant points detection [23-27], sequential tracing [28-30], genetic algorithms [31-34], tabu search [34, 35], ant colony methods [36, 37]. The case of closed contours includes also the optimal selection of the starting point. This can be solved by considering all input points and choosing the one with minimal error [8], by algorithm for all shortest paths in graph [3] or by heuristic approaches [2, 9, 38-40].

The polygonal approximation of a single curve can be extended to the case of multiple curves:

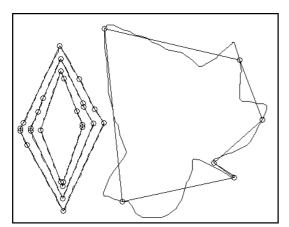
- a) Multiple object min-# problem: Given K polygonal curves  $P_1, P_2, ..., P_K$ , approximate it by K another polygonal curves  $Q_1, Q_2, ..., Q_K$  with the minimum total number of segments M so that the approximation error does not exceed a given maximum tolerance  $\Delta$ .
- b) Multiple object min- $\epsilon$  problem: Given K polygonal curves  $P_1, P_2, ..., P_K$ , approximate it by K another polygonal curves  $Q_1, Q_2, ..., Q_K$  with a given total number of segments M so that the total approximation error is minimized.

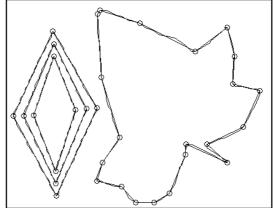
Solution for the *multiple-object min-# problem* depends on the error measure in use. In the case of  $L_{\infty}$  error measure, the problem reduces to the *single-object min-#* 

problem as the optimization can be solved for every object independently [41]. In the case of additive error measures ( $L_1$ ,  $L_2$ , etc.), on the other hand, the problem is not trivial [41]. Fortunately, in practical applications we mostly have to deal with error measure  $L_{\infty}$  in the case of min-# problem.

The case of *min*-ε approximation of *multiple objects* (with any error measure) is more complicated. The optimal approximation cannot be obtained by solving the approximation of each individual objects separately because the given total number of approximation segments should be optimally distributed among all objects. For example, uniform allocation of the segments can assign too many segments to the less complicated objects and, respectively, lacking the segments for more complicated objects. This situation is illustrated in Fig. 1.

In literature, relatively little attention has been paid to the case of multi-object min- $\epsilon$  approximation even though it is far from trivial to solve it efficiently. The optimal solution have been introduced by Schuster and Katsaggelos [41] but the algorithm has time complexity of  $O(N^2)$ – $O(N^3)$  depending on the number of segments. This can be suitable for the encoding of object contours for MPEG-4 standard [42] but it can be too slow in the case of large vector maps.





**Figure 1.** Example of multiple object approximation with uniform allocation of the segments number  $(M_k \approx N_k M/N)$  (left), and with optimal allocation of the segments number (right). The number of points in the objects are  $N_D = 3 \times 121$  ("Diamond"), and  $N_L = 82$  ("Leaf"). The corresponding number of segments are  $M_D = 3 \times 9$  and  $M_L = 6$  with uniform allocation of the segments number, and  $M_D = 3 \times 4$  and  $M_L = 21$  with the optimal allocation of the segments number.

In this paper, we first generalize the dynamic programming approach of single object min- $\varepsilon$  problem for the case of multiple objects. We then introduce a fast iterative reduced search algorithm based on the near-optimal approximation algorithm for the case of single object [43]. The proposed algorithm solves the approximation of the individual objects and the allocation of the segments jointly. Although the optimality of the algorithm cannot be guaranteed in general, the experiments indicate that the method is capable of finding the optimal solution even in the case of very large data sets. Moreover, the algorithm is significantly faster than the optimal counterpart; the time complexity is between O(N)– $O(N^2)$ .

The rest of the paper is organized as follows. In Section 2, we recall the full search and the reduced search dynamic programming algorithms for the single-object problem. In Section 3, we generalize the dynamic programming approach for the case of multiple objects, and then introduce the iterative reduced search algorithm. Experiments and discussions are made in Section 4, and conclusions are drawn in Section 5.

# 2. Min-ε problem for single curve

Let us at first consider the optimal solution of the *min-\vareproblem* for single curve by dynamic programming algorithm proposed by Perez and Vidal [8]. We then recall the iterative reduced search approach introduced earlier in [43]. The proposed approach algorithm will then be generalized in the next sections for the approximation of multiple objects.

## 2.1 Problem formulation

An open *N-vertex polygonal curve P* in 2-dimensional space is represented as the ordered set of vertices  $P = \{p_1, ..., p_N\} = \{(x_1, y_1), ..., (x_N, y_N)\}$ . The single object *min-* $\varepsilon$  *problem* is stated as follows: approximate the polygonal curve *P* by another polygonal curve *Q* with a given number of linear segments *M* so that total approximation error E(P, M) is minimized. The output curve *Q* consists of (M+1) vertices:  $Q = \{q_1, ..., q_{M+1}\}$ , where the set of vertices  $q_m$  is a subset of *P*. The end points of *Q* are the end points of *P*:  $q_1 = p_1, q_{M+1} = p_N$ . The approximation linear segment  $(q_m, q_{m+1})$  of *Q* for curve segment  $\{p_i, ..., p_j\}$  of *P* is defined by the end points  $p_i$  and  $p_j$ :  $q_m = p_i$  and  $q_{m+1} = p_j$ .

The error of approximation of curve segment  $\{p_i, ..., p_j\}$  with the corresponding linear segment  $(q_m, q_{m+1})$  is defined here as the sum of the square Euclidian distances from each vertex of  $\{p_i, ..., p_j\}$  to the correspondent line segment  $(q_m, q_{m+1})$ :

$$e^{2}(q_{m},q_{m+1}) = \sum_{k=i+1}^{j-1} (y_{k} - a_{ij}x_{k} - b_{ij})^{2} / (1 + a_{ij}^{2}),$$
(1)

where the coefficients  $a_{ij}$  and  $b_{ij}$  are defined from the linear equation  $y = a_{ij}x + b_{ij}$  of the linear segment  $(p_i, p_j)$ . The error  $e^2(q_m, q_{m+1})$  with measure  $L_2$  can be calculated in O(1) time with five arrays of cumulatives of x, y,  $x^2$ ,  $y^2$ , xy coordinates [8].

The total approximation error E(P, M) of the input polygonal curve P by the output polygonal curve Q is the sum of the approximation errors of the curve segments  $\{p_i, ..., p_i\}$  by the linear segments  $(q_m, q_{m+1})$  for m = 1, ..., M:

$$E(P,M) = \sum_{m=1}^{M} e^{2}(q_{m}, q_{m+1}).$$
(2)

To obtain optimal approximation we have to find the set of vertices  $\{q_2, ..., q_M\}$  of Q that minimizes the cost function E(P, M) for a given M:

$$E(P,M) = \min_{\{q_m\}} \sum_{m=1}^{M} e^2(q_m, q_{m+1}).$$
(3)

To solve the optimization task we first recall the dynamic programming algorithm [8].

## 2.2 Full search dynamic programming

Let us define two-dimensional discrete *state space*  $\Omega = \{(n, m): n = 1, ..., N; m = 0, ..., M\}$  as shown in Fig. 2. Every point (n, m) in the space  $\Omega$  represents the sub-problem of the approximation of *n*-vertex polygonal curve  $(p_1, ..., p_n)$  by *m* linear segments. The complete problem is represented by the goal state (N, M).

An approximation polygonal curve Q can be represented as a path H(m) in the state space  $\Omega$  from the start state  $\Omega(1,0)$  to the goal state (N, M). In the state space, we also define a function D(n, m) of the state  $\Omega(n, m)$  as the cost function value of the optimal approximation for the n-vertex polygonal curve  $(p_1, ..., p_n)$  by m linear segments.

The state space  $\Omega$  is bounded by left L(m), right R(m), bottom B(n) and top T(n) borders in the following way [43]:

$$L(m) = \begin{cases} m+1; & m=0,1,...,M-1; \\ N; & m=M; \end{cases}$$

$$R(m) = \begin{cases} 1; & m=0; \\ N-M+m; & m=1,2,...,M. \end{cases}$$

$$B(n) = \begin{cases} 0; & n=1; \\ 1; & n=2,...,N-M-1; \\ n-N+M; & n=N-M,...,N; \end{cases}$$

$$T(n) = \begin{cases} n-1; & n=1,...,M; \\ M-1; & n=M+1,...,N-1; \\ M; & n=N. \end{cases}$$

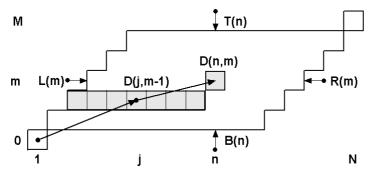
$$(4)$$

The optimization problem can be solved by dynamic programming [8] in the bounded space (see Fig. 3) with the following recurrent equations:

$$D(n,m) = \min_{L(m-1) \le j < n} \{ D(j,m-1) + e^{2}(p_{j}, p_{n}) \},$$

$$A(n,m) = \arg\min_{L(m-1) \le j < n} \{ D(j,m-1) + e^{2}(p_{j}, p_{n}) \},$$
(5)

where n = 1, ..., N and m = B(n), ..., T(n). Here A(n, m) is the parent state that provides the minimum value for the cost function D(n, m) at the state (n, m). The time complexity of the algorithm is  $O(MN^2)$ , and the space complexity is O(MN).



**Figure 2**: Illustration of the single-goal state space  $\Omega$ , and the dependencies of the calculation of the cost *D* for state (n, m) from the previous states.

## 2.3 Iterative reduced search algorithm

Based on the dynamic programming we have introduced an iterative reduced search method [43]. This algorithm was intended to bridge the gap between slow but optimal, and fast but non-optimal heuristic algorithms. The algorithm includes the following three basic steps:

**Step 1:** Find *reference solution* with any fast heuristic algorithm. The obtained solution defines a reference path  $H_0(m)$  in the state space  $\Omega$ .

**Step 2:** Construct a single-goal bounding corridor of a fixed width W in the state space  $\Omega$  along the reference path  $H_0(m)$ . The left L(m), right R(m), bottom B(n), and top T(n) bounds of the corridor (bounded state space) are defined in respect to the reference solution as follows:

$$L(m) = \begin{cases} m+1; & m=0,...,c_1, \\ \max\{m+1, H(m-c_1)\}; & m=c_1+1,...,M, \end{cases}$$

$$R(m) = \begin{cases} \min\{N, H(m+c_2)-1\}; & m=0,...,M-c_2, \\ N; & m=M-c_2+1,...,M, \end{cases}$$

$$B(n) = \begin{cases} 0; & n=0, \\ m; & n=R(m-1)+1,...,R(m); \end{cases}$$

$$T(n) = \begin{cases} \min\{M, m+W-1\}; & n=L(m),...,L(m+1)-1; \\ M; & n=N. \end{cases}$$

$$(6)$$

where  $c_1 = \lfloor W/2 \rfloor$ , and  $c_2 = W - c_1$  are the bounds of the corridor.

**Step 3:** Apply dynamic programming limited to the bounding corridor as shown in Fig. 2 with the recursive equations in Eq. 5.

These three steps are then iterated using the output solution  $H_1(m)$  as a reference solution in the next iteration. Instead of the time consuming search in the full state space  $\Omega$  the algorithm performs the search iteratively in the most relevant part of it. Trade-off between quality and time can be controlled by setting up the corridor width (W) appropriately, and by limiting the number of iterations  $(n_i)$ . In [43], the optimal solutions were always found by setting up W=6, and by iterating the algorithm until it converged. The pseudo code of the algorithm is given in Fig. 3.

The time complexity of the algorithm with  $n_i$  iterations is  $O(n_i W^2 N^2/M)$ , which varies between O(N)– $O(N^2)$ . The lower bound appears when M is large (proportional to N) and the upper bound when M is small (considered as constant). The speed-up in comparison to the full search is proportional to  $(W/M)^2$ . The space complexity of the algorithm is O(WN).

```
IterativeReducedSearchDP(P, M);
REPEAT
   Q \leftarrow ReducedSearchDP(P, M);
UNTIL good enough
ReducedSearchDP(P, M);
D(1,0) \leftarrow 0
FOR n = 2 TO N DO
  // a) Calculation of approximation errors
   FOR j = L(B(n) - 1) TO n-1 DO
      v(n-j) \leftarrow e^2(p_j,p_n)
   ENDFOR
  // b)Minimum search
  FOR m = B(n) TO T(n) DO
      FOR j = L(m-1) TO n-1 DO
          d \leftarrow D(j, m-1-B(n)) + v(n-j)
          IF(d<d<sub>min</sub>)
             d_{min} \leftarrow d;
             j_{min} \leftarrow j
          ENDIF
       ENDFOR
       D(n, m-B(n)) \leftarrow d_{min}
       A(n, m-B(n)) \leftarrow j_{min}
   ENDFOR
   // Restoration of the solution H<sub>1</sub>(m)
  H_1(M) = N
   FOR M TO 1 DO
       H_1(m-1) = A(H_1(m), m - B(H_1(m)))
  ENFOR
  E \leftarrow D(N,M-B(N))
```

**Figure 3**. General scheme of the iterative reduced search DP in the bounded state space.

# 3. Min-E problem for multiple objects

We first formulate the multiple-objects *min-\varepsilon problem*, and then generalize the full search dynamic programming from the single object to the case of multiple objects. The iterative reduced search approach is then described.

#### 3.1 Problem formulation

Consider the problem of joint approximation of *multiple* polygonal curves (objects), where we have K polygonal curves  $P_1, ..., P_K$ . The total number of vertices is  $N = \Sigma N_k$ , where  $N_k$  is the number of vertices in the object  $P_k$ . We have to approximate the set of polygonal curves by another set of polygonal curves  $Q_1, ..., Q_K$ . The total number of approximation line segments is  $\Sigma M_k$ , where  $M_k$  is the number of segments allocated to the approximation of a single polygonal curve  $Q_k$ .

The approximation min- $\epsilon$  problem for multiple objects can be formulated as follows: find the optimal approximation of the curves  $P_1, ..., P_K$  by polygonal curves  $Q_1, ..., Q_K$  with minimum error E under the given constraint on the total number of segments:  $\Sigma M_k \leq M$ .

The approximation error  $E = E_k(P_k, M_k)$  of the input polygonal curve  $P_k$  by the output polygonal curve  $Q_k$  is the sum of the errors of the approximation of curve segments  $\{p_{k,i}, ..., p_{k,j}\}$  of  $P_k$  by the line segments  $(q_{k,m}, q_{k,m+1})$  of  $Q_k$  (see Eq.2):

$$E_k(P_k, M_k) = \sum_{m=1}^{M_k} e^2(q_{k,m}, q_{k,m+1}).$$
 (7)

The total approximation error  $E(P_1, ..., P_K, M)$  with measure  $L_2$  is defined here as the sum of approximation errors for all objects  $P_k$ :

$$E(P_1, ..., P_K, M) = \sum_{k=1}^K E_k(P_k, M_k).$$
(8)

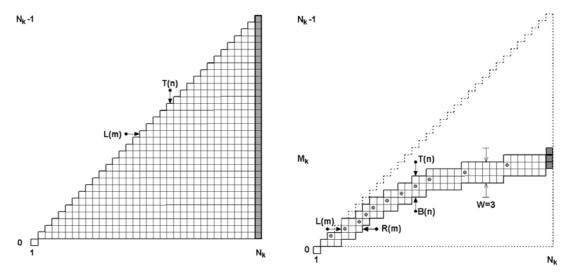
To obtain the optimal approximation of K objects we have to solve the following optimization task:

$$E(P_1, ..., P_K, M) = \min_{\{M_k\}} \min_{\{q_m\}} \sum_{k=1}^K \sum_{m=1}^{M_k - 1} e^2(q_{k,m}, q_{k,m+1})$$
(9)

subject to : 
$$\sum_{k=1}^{K} M_k \le M$$
.

Two approaches have been proposed in [41] for the problem. The first approach is based on the Lagrangian multipliers method, which uses the DP algorithm for the shortest path in a directed acyclic graph. The second one is based on a tree-pruning algorithm. The complexity of the first algorithm is  $O(N^2 \log N)$  because it is defined by the complexity of the shortest path algorithm and the number of bisection iterations. The pruning-based approach is a one pass variant algorithm with the complexity of  $O(N^2)$ , but the efficiency of the pruning scheme cannot be guaranteed in general.

Algorithms with the complexity of higher than  $O(N^2)$  can be used when N is relatively small. In the case of vector maps and digitized drawings, however, we have to process a large number of curves, and therefore,  $O(N^2)$  can be too slow in practice.



**Figure 4.** Illustration of the *multiple-goal* state space  $\Omega_k$  for sample problem of  $N_k$ =34 (left), and the *multiple-goal* bounding corridor for sample problem of  $N_k$ =34 and  $M_k$ =12 using corridor width W=3 (right). The reference path H(m) is marked with dark gray circles, and the goal states with gray squares.

## 3.2. Full search algorithm

Let us consider the cost (rate-distortion) function  $g_k(M_k)$ , which represents the approximation error for object  $P_k$  as a function of the number segments  $M_k$ :

$$g_k(M_k) = \min_{\substack{\{q_{k,m}\}\\ m=1}} \sum_{m=1}^{M_k-1} e^2(q_{k,m}, q_{k,m+1}), \text{ where } M_k = 1, ..., \min\{M, N_k - 1\}.$$
 (10)

The optimization task for the approximation error can be rewritten using the cost functions  $g_k(M_k)$  as follows:

$$E(P_1, ..., P_K, M) = \min_{\{M_k\}} \sum_{k=1}^K g_k(M_k)$$
 subject to:  $\sum_{k=1}^K M_k \le M$ . (11)

The approximation problem for *multiple objects* differs from that of the *single object* problem in the following: in addition to the minimization of the individual objects we have to find the optimal numbers of segments  $M_k$  allocated to the objects  $\{P_1, ..., P_K\}$ .

The joint optimization problem can be solved by three step dynamic programming approach as follows:

- Step 1. Solve the optimal approximation of every object by *multiple-goal* dynamic programming in order to obtain the cost functions  $\{g_k(M_k)\}$ ;
- Step 2. Solve the optimal allocation of the number of segments among the objects using the cost functions given by Step 1;
- Step 3. Re-solve the optimal approximation of every object using the number of segments given by Step 2.

In step 1, we solve the optimal approximation of every object  $P_k$  using multiple-goal state space  $\Omega_k$  as shown in Fig. 4 (left). In other words, we solve rate-distortion function  $g_k(M_k)$  as the minimum approximation error of the object  $P_k$  with all possible number of segments  $M_k$  in the range [1, min $\{M, N_k-1\}$ ]. The bounds of the state space are defined as follows:

$$L_{k}(m) = \begin{cases} m+1; & m=0,...,M_{k}-1; \\ N_{k}; & m=M_{k}; \end{cases}$$
(12)
$$R_{k}(m) = \begin{cases} 1; & m=0; \\ N_{k}; & m=1,...,M_{k}. \end{cases}$$

$$T_{k}(m) = \begin{cases} m+1; & n=0,...,M_{k}-2; \\ M_{k}-1; & n=M_{k}-1,...,N_{k}-2; \\ M_{k}; & n=N_{k}-1; \end{cases}$$

$$B_{k}(m) = \begin{cases} 0; & n=0; \\ 1; & n=1,...,N_{k}-1. \end{cases}$$

In step 2, the optimal allocation of the segments  $M_k^{\text{(opt)}}$  is found in order to minimize the total approximation error  $E(P_1, ..., P_K, M)$ . Let us consider the function  $G_k(m)$  as the minimum approximation error of k objects with the total number of m segments:

$$G_{k}(m) = E(P_{1},...,P_{k},m).$$
 (13)

The problem of the optimal allocation of the constrained resource  $\{M_k\}$  among the K objects can be solved by dynamic programming method with the following recursive equations [44] for the given functions  $\{g_k(M_k)\}$ :

$$G_k(m) = \min_{1 \le x < N_k} \{ g_k(x) + G_{k-1}(m-x) \}, \text{ where } m = 1, ..., \min\{M, \sum_{i=1}^{k-1} (N_i - 1) \}.$$
 (14)

The function  $G_1(m)$  for one object (k=1) is given as follows:  $G_1(m)=g_1(m)$ , where  $m=1, ..., \min\{M, N_1-1\}$ . The error of the optimal approximation of K objects with M segments is given as  $E(P_1, ..., P_K, M)=G_K(M)$ .

In step 3, we solve the optimal solution  $H_k(m)$  for every object  $P_k$  with the found optimal number of segments  $M_k^{(\text{opt})}$ . The optimal solutions are solved by the same DP algorithm as applied in the first step but now with the fixed numbers of segments  $M_k^{(\text{opt})}$  given by the second step.

The time complexity of the first step is  $O(N_k^3)$  for one object, and  $O(\Sigma N_k^3)$  for all objects. This sums up to  $O(N^3)$  in the worst case. The time complexity of the second step is  $O(KM^2)$ . The time complexity of the third step is  $O(M_k^{(\text{opt})}N_k^2)$  for one object, and  $O(\Sigma M_k^{(\text{opt})}N_k^2)$  for all objects. This sums up to  $O(MN^2)$  in the worst case. The time complexity of the whole algorithm is dominated by the complexity of the first step, and is therefore  $O(N^3)$ .

The space complexity of the first step is determined by the memory requirement of the full search DP algorithm for the approximation of the biggest object:  $\max\{N_k \times N_k\}$ , which is  $O(N^2)$  in the worst case. The space complexity of the second step with dynamic programming procedure is  $O(K \times M)$ . The memory requirement of the third step is defined by the memory needed for approximating the biggest object with the found optimal number of segments:  $\max\{M_k^{(\text{opt})} \times N_k\}$ . The total space complexity of the algorithm is therefore determined by the complexity of the first step, which is  $O(N^2)$ .

#### 3.3. Iterative reduced search algorithm

The full search DP algorithm introduced in Section 3.2 has the following drawbacks:

- The time complexity of the algorithm is  $O(N^3)$ , which can be too much for vector data with long curves of thousands of vertices.
- The memory requirements of the algorithm is  $O(N^2)$ . This can also be a limiting factor for processing of large vector maps with long curves.

We next generalize the iterative reduced search to the problem under consideration. We follow the main idea of the reduced search by reducing the search space by a given preliminary solution for the approximation, and then perform the search in the reduced space iteratively. The main difference to the full search is that a smaller search area is needed, which makes the algorithm faster. It also eliminates the need of the third step because of smaller memory requirements.

The algorithm for multiple-object *min*-ε *problem* with reduced search consists of the following steps:

Step 1: Find preliminary approximation of every object for given initial number of segments;

## Step 2: Iterate the following:

- a) Apply *multiple-goal reduced search* dynamic programming for the previous solution to define the cost functions  $g_k(M_k)$ ;
- b) Solve the optimal allocation of the number of segments among the objects using the cost functions  $g_k(M_k)$ .

In step 1, we find a set of reference solutions  $\{H_k(m)\}$  for every object  $P_k$  using any fast sub-optimal approximation algorithm. In this work, we use the Douglas-Peucker algorithm [18]. Initial values for the number of segments  $M_k^{(0)}$  are then calculated by distributing the total number of segments uniformly proportional to the number of vertices in each object  $N_k$ :  $M_k^{(0)} \approx N_k M/N$ .

In step 2a, multiple-goal state space  $\Omega_k$  is constructed for each object with the following goal states:  $M_k \in [a_k, b_k]$ , where  $a_k = \max\{1, M_k^{(0)} - c_1\}$ ,  $b_k = \min\{M_k^{(0)} + c_2, M^{(0)}, N_k - 1\}$ , and  $c_1 = W/2 \rfloor$ ,  $c_2 = W - c_1$ . Each state space  $\Omega_k$  is then processed by the reduced search algorithm using revised bounding corridor of width  $W_k = b_k - a_k + 1 \le W$ . The result of the search is  $W_k$  solutions  $\{H_k(m)\}$  with the corresponding rate-distortion function  $g_k(M_k)$  in the range  $M_k \in [a_k, b_k]$ . If the corridor width  $W_k$  is small  $(W \le 32)$ , the found paths  $\{H_k^{(1)}(m)\}$  are stored in one-dimensional array of size  $N_k$  in order to avoid recalculation of the solutions later.

The left  $L_k(m)$ , right  $R_k(m)$ , bottom  $B_k(n)$  and top  $T_k(n)$  bounds of the multiple-goal bounding corridor are defined as follows:

$$L_{k}(m) = \begin{cases} m+1; & m=0,...,c_{1}, \\ \max\{m+1,H_{k}(m-c_{1})\}; & m=c_{1}+1,...,M_{k}, \end{cases}$$

$$R_{k}(m) = \begin{cases} \min\{N_{k},H_{k}(m+c_{2})-1\}; & m=0,...,M_{k}-c_{2}, \\ N_{k}; & m=M_{k}-c_{2}+1,...,M_{k}, \end{cases}$$

$$B_{k}(n) = \begin{cases} 0; & n=0, \\ m; & n=R_{k}(m-1)+1,...,R_{k}(m), \end{cases}$$

$$B_{k}(n) = \begin{cases} m+W_{k}-1; & n=L_{k}(m),...,L_{k}(m+1)-1; \\ M_{k}+W_{k}-1; & n=N_{k}. \end{cases}$$

$$(15)$$

In step 2b, we find for every object  $P_k$  the optimal number of segments  $M_k$  in the range  $[a_k, b_k]$ . The optimal allocation of the constrained resource  $\{M_k\}$  among the K objects  $P_1, ..., P_K$  with the given cost functions  $\{g_k(M_k)\}$  can be solved by dynamic programming with the following recursive expression (k=1, ..., K):

$$G_k(m) = \min_{a_k \le x \le b_k} \{ g_k(x) + G_{k-1}(m-x) \}, \text{ where } m = \sum_{i=1}^{k-1} a_i, \dots, \sum_{i=1}^{k-1} b_i.$$
 (16)

The required value of the approximation error for K objects by M linear segments is defined from the cost function  $G_k(m)$  as follows:  $E(P_1, ..., P_K, M) = G_K(M)$ . Finally, for every object  $P_k$  we restore the optimal solution  $H_k(m)$  with the found number of segments  $M_k^{(1)}$  from the stored paths  $\{H_k(m)\}$ .

The found numbers of segments  $\{M_k^{(1)}\}$  are restricted to the range  $[a_k, b_k]$ , and they can provide only local minimum of the approximation error  $E(P_1, ..., P_K, M)$ . To find the global optimal allocation of the resource  $\{M_k^{(\text{opt})}\}$  for the whole range of segments number, the iterations are necessary. The output solution of the previous iteration is used as the reference solution in the next iteration. The steps 2a and 2b are repeated until no changes appear in the approximation error values  $G_K(M)$ . The number of

iterations depends on the bounding corridor width and how close the initial distribution of segments number  $\{M_k^{(0)}\}$  is to the optimal distribution  $\{M_k^{(\text{opt})}\}$ .

```
Algorithm for multiple-objects min-e problem
// Step 1: Preliminary approximation
FOR k = 1 TO K DO
   M_k^{(0)} \leftarrow N_k M/N;
   \{Q_k\} \leftarrow FindPreliminaryApproximation(P_k, M_k^{(0)});
// Step 2: Iterative search
i \leftarrow 1;
REPEAT
   // Approximation of the objects
    FOR k = 1 TO K DO
        ReducedSearchDP(P_k, M_k^{(i)});
        g_k^{(i)} \leftarrow CostFunction(P_k, M_k^{(i)});
    // Allocate resource
    \{M_k^{(i+1)}\} \leftarrow ResourceAllocation(\{g_k^{(i)}(m)\}, \{M_k^{(i)}\});
    Q_k \leftarrow H(M_k^{(j)})
    i \leftarrow i+1;
UNTIL no changes
```

**Figure 5.** Iterative reduced search algorithm for the *multiple object min-ε problem*.

While we iterate the algorithm to find the optimal distribution of the segments number  $M_k$ , we simultaneously optimize the location of the approximation vertices  $\{q_{k,m}\}$  for the current number of segments  $M_k$ . Finally, the algorithm converges to approximation solution for all objects  $P_1, \ldots, P_K$ .

The time complexity of the algorithm is dominated by the first step. The processing time is  $\Sigma(W_k^2N_k^2/M_k)$  in comparison to  $\Sigma(N_k^3)$  of the full search. This can be roughly estimated as  $O(W^2N^2/M)$ , which varies from O(N) to  $O(N^2)$  depending on M. The processing time for the second step is reduced by a factor of  $O(W/M)^2$  from the full search because the search range is reduced from M to W. The time complexity of the second step is  $O(KW^2)$  in comparison to  $O(KM^2)$  of the full search. At the third step, we restore the optimal solutions for the found number of segments from the stored paths. The time complexity of this simple procedure is O(N).

To sum up, the time complexity of the reduced search algorithm for *multiple-object* min- $\epsilon$  problem is defined by the first step, and it is between O(N) and  $O(N^2)$ . This is better than the  $O(N^3)$  of the full search, and the  $O(N^2 \log N)$  of the method proposed in [41].

The space complexity of the first step is reduced to  $\max\{W \times N_k\}$  from  $\max\{N^2_k\}$  of the full search as  $W << N_k$ . The memory requirement of the second step is also reduced from  $K \times M$  to  $K \times W$ . In the third step, no additional memory is needed for restoring the optimal paths. The total space complexity of the proposed algorithm is defined by the complexity of the first step, which is O(WN).

## 3.4. Approximation of closed contours

In the case of closed contours, we have to optimize the selection of the starting points as well. It can be done with the near-optimal algorithm we introduced recently in [40]. The proposed algorithm is based on reduced search dynamic programming algorithm for open curves [43]. It performs approximation of a cyclically extended input contour of double-size and then makes analysis of the state space to select the best starting point.

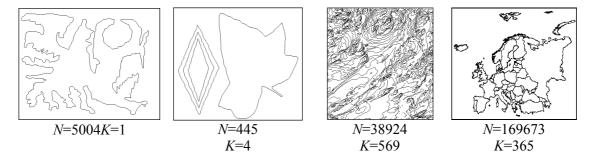
The processing time is double to that of the approximation of the corresponding open curve. The efficiency of the approach depends on the characteristics of the contours to be approximated, the number of segments, and the initial location of the starting points. For smooth curves with big number of approximation segments and a reasonably good initial selection for the starting points the improvement of the approximation can be negligible. In the case of contours with sharp corners and small number of segments, however, it can be worth to reduce the approximation error at the cost of double processing time. The selection of the relevant strategy depends on task in the question, the properties of the vector data, and the time resources.

## 4. Results and Discussion

In order to evaluate the quality of sub-optimal algorithms, Rosin [15] introduced a measure known as *fidelity* (F). It measures how good a given sub-optimal solution is in respect to the optimal approximation in terms of the approximation error:

$$F = \frac{E_{\min}}{F} \times 100 \quad . \tag{17}$$

We test the proposed methods using the shapes shown in Fig. 6. The first and second shapes are didactic examples of the single and multi-object cases. The third shape contains geographic elevation lines from a sample map somewhere in Finland [45], and the fourth one is a large-scale vector map of Europe.



**Figure 6.** Test data from left to right: Shape #1 is a digitized curve from [13]; #2: "Diamond" and "Leaf"; #3: Elevation vector map; #4: Vector map of Europe. Here N is the total number of points, and K is the number of objects.

#### 4.1. Iterative reduced search for single object

The iterative reduced search is first illustrated for the test shape #1 in Fig. 7. The preliminary approximation with M=100 is made by the Douglas-Peucker method [18], which is then improved by iterative reduced search DP algorithm with corridor width

W=10. The fidelity of the initial solution is  $F_0=42\%$ , fidelity of the solution after the 1<sup>st</sup> iteration is  $F_1=99\%$ . The corresponding running times are T=0.2 s for the preliminary approximation and T=2.3 s for one iteration of the reduced search for Pentium-430 [43].

With the full search DP algorithm of Perez and Vidal [8] the optimal result for the same test shape is achieved in T=500 s, and with fast optimal algorithm of Salotti optimal result is achieved in T=190 s [13, 43].



**Figure 7.** Result of the approximation of test data #1 with M = 100 segments using Douglas-Peucker algorithm (left), the iterative reduced search after the first iteration (middle), and the corresponding state space and the bounding corridor of width W=10 (right).

#### 4.2. Full search for multiple objects

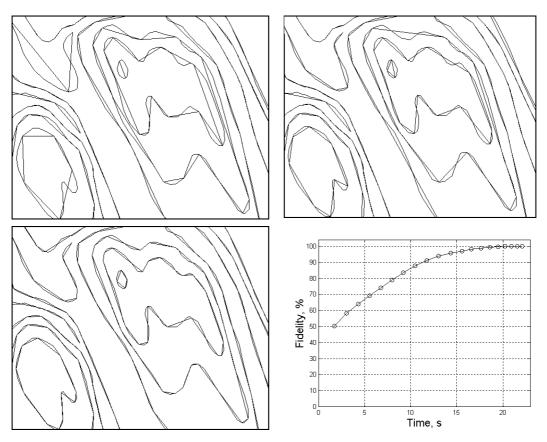
The full search DP for the test data #2 was illustrated already in Fig. 1, which contains N=445 vertices, and M=33 linear approximation segments. In this and the following tests, we use Pentium-733 MHz. The number of segments is uniformly distributed among the objects using the data reduction ratio of 445:33, so that the number of segments is  $M_D$ =3×9 for the "Diamonds", and  $M_L$ =6 for the "Leaf". It can be observed from Fig. 1 that this number of segments for "Leaf" is too small for adequate representation of the shape. Meanwhile, the shape "Diamond" is over-sampled. With optimal allocation of the resources using the full search algorithm, the number of segments is reduced from 27 (3×9) to 12 (3×4) in "Diamond", and extended from 6 to 21 in "Leaf". The corresponding approximation error is reduced from E=17729 to E=356.

The test data #3 contains N=38924 vertices in K=569 objects, and the approximation data M=7784 linear segments (N:M=5:1). The processing time for the first step is 124.1 s; the time for the resource allocation is 7.3 s, and the time for restoration of the optimal solutions is 27.2 s. In total, the processing time of the full search algorithm is 156.6 s.

The test data #4 consist of K=365 shapes with N=169673 number of points. The data include several long curves up to 10,000 vertices. The approximation data contain M=8483 linear segments corresponding to the reduction ratio of N:M=20:1. Calculation of the result even for one 10,000-vertex object (finding of 10,000 optimal solutions) with full search algorithm takes hours of computation. The memory requirements are also very high (about 600 Mbytes for the single 10,000-vertex curve). With the current hardware, we cannot perform the approximation of this data.

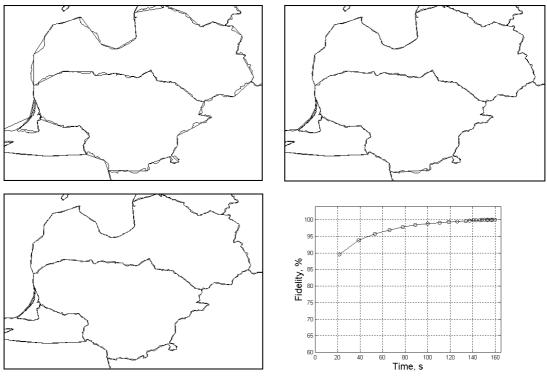
## 4.3. Iterative reduced search for multiple objects

At first we find approximation for the test data #3 (see Fig. 9). The initial number of segments is proportional to the number of vertices:  $M_k \approx N_k M/N$ . After one run of the optimization procedure with W=10 the vector data is approximated with fidelity  $F_1 = 50.3\%$  in  $T_1=1.7$  s. Fidelity of  $F_{15} = 99\%$  is reached after 15 iterations in  $T_{15} = 18.7$  seconds, and the optimal result after 20 iterations in  $T_{20} = 22.3$  seconds.



**Fig. 9:** Approximation results for test data #3: **a)** Douglas-Peucker algorithm ( $E_0 = 892158$ ); **b)** result after the 1<sup>st</sup> iteration ( $E_1 = 246903$ ); **c)** final result ( $E_{20} = 124093$ ); **d)** Fidelity of the approximation as a function of time.

Next we find approximation of the test data #4 with iterative reduced search using corridor width W=10 (see Fig. 10). After the first iteration the fidelity  $F_1=89.5\%$  was achieved ( $T_1=23.1$  s). Near-optimal result with fidelity  $F_8=99\%$  was achieved after 8 iterations ( $T_8=110$  s). The solution of fidelity  $F_{22}\approx100\%$  was obtained after 22 iterations ( $T_{22}=159$  s). Since the solution of the full search algorithm is not available, the fidelity is calculated in this case relative to the best solution found. As the algorithm converged to the same result with all parameter values W=8-32, we expect that it is also the optimal solution.



**Fig. 10:** Fragment of test data #4: **a)** Douglas-Peucker algorithm ( $E_0 = 58.4$ ); **b)** result after the 1<sup>st</sup> iteration ( $E_1 = 22,1$ ); **c)** the final result ( $E_{22}=19.76$ ); **d)** fidelity of the approximation as a function of time.

The effect of the corridor width is reported in Table 1 as the number of iterations (and running time respectively) needed to obtain approximation with fidelity of 90%, 99% and 100%, respectively. The use of a wider corridor increases the processing time of a single iteration but, at the same time, decreases the total number of iterations needed. The overall results are roughly equal for most of the parameter values tested in respect to the time-distortion performance. The exceptions are the smallest parameter values (W=4-6), which do not always result in the optimal solution although quite close anyway ( $\approx$ 99% fidelity). On the basis of the results, we recommend parameter value W=10 and conclude, that the exact choice of the parameter is not crucial for the performance of the algorithm.

**Table 1**: The minimum number of iterations and the corresponding run times in which the algorithm reaches certain fidelity level with the test data #3 and #4.

	90 % fidelity		99 % fidelity		Final result		
#3	Iterations	Time (s)	Iteration	Time (s)	Iterations	Time (s)	
					(Fidelity, %)		
W=4	36	17.4	58	26.5	58 (99.95)	31.1	
W=6	18	13.3	29	19.7	29 (100)	23.5	
W=8	12	12.0	19	18.2	19 (100)	22.1	
W=10	9	11.8	14	18.7	14 (100)	22.2	
W=12	7	11.3	12	18.8	12 (100)	24.5	
W=14	6	11.7	10	19.0	10 (100)	26.4	
W=16	5	11.6	9	20.2	9 (100)	26.6	
W=20	4	12.1	7	30.8	7 (100)	30.8	

	90 % fidelity		99 % fidelity		Final result		
#4	Iterations	Time (s)	Iterations	Time (s)	Iterations	Time (s)	
					(Fidelity, %)		
W=4	4	24	44	118	67 (99.2)	140	
W=6	3	28	17	89	36 (99.4)	114	
W=8	3	29	12	107	28 (100)	145	
W=10	2	38	8	106	22 (100)	159	
W=12	1	26	7	119	19 (100)	174	
W=14	1	32	6	135	16 (100)	192	
W=16	1	37	5	144	14 (100)	210	
W=20	1	50	4	165	12 (100)	254	

The main results of the reduced search are summarized in Table 2, and compared to that of the full search. Vector data with a moderate number of objects and vertices (Sets #1, #2 and #3) can also be processed with the full search but the reduced search is significantly faster. In the case of a very large data set, however, the memory requirements were too large and the approximation would have taken hours. In such case, the reduced search should be used.

**Table 2**: Summary of the fidelity and the processing times (seconds) for the iterative reduced search.

Set	N	K	M	Initial		Full search		Reduced search	
				Fidelity	Time	Fidelity	Time	Fidelity	Time
#1	5004	1	100	42%	0.20	100%	500	100%	7.5
#2	445	4	33	5%	0.04	100%	0.06	100%	0.07
#3	38924	569	7784	14%	0.45	100%	157	100%	22.3
#4	169673	365	8483	34%	4.30	N/A	N/A	≈100%	159

## 5. Conclusions

In the paper, the *min-* $\epsilon$  *problem* of optimal approximation of multiple-object vector data was considered. We introduced two algorithms for solving the problem based on dynamic programming: full search and iterative reduced search. The algorithms optimize the number of segments and the approximation of the individual objects jointly. Experimental results indicate that the proposed algorithm reaches the optimal solution in all cases tested even though the optimality cannot be guaranteed in general.

The iterative reduced search algorithm has time complexity of O(N)– $O(N^2)$  depending on the number of segments. This is significantly smaller than the  $O(N^3)$  of the full search, or the  $O(N^2\log(N))$  of [41]. The reduced search approach is also applicable for very large data sets with reasonable memory requirements. The algorithm can also be tuned for obtaining very fast sub-optimal solutions by reducing the number of iterations and corridor width.

## References

- [1] H. Imai, M. Iri, Computational-geometric methods for polygonal approximations of a curve, Computer Vision and Image Processing 36 (1986) 31-41.
- [2] A. Pikaz, I. Dinstein, Optimal polygonal approximation of digital curves, Pattern Recognition 28(3) (1995) 371-379.
- [3] W.S. Chan, F. Chin, On approximation of polygonal curves with minimum number of line segments or minimum error, Int. J. Comput. Geometry and Applications 6 (1996) 59-77.
- [4] D.Z. Chen, O. Daescu, Space-efficient algorithms for approximating polygonal curves in two-dimensional space, Int. J. Comput. Geometry and Applications 13(2) (2003) 95-111.
- [5] G. Barequet, D.Z. Chen, O. Daescu, M.T. Goodrich, J. Snoeyink, Efficiently approximating polygonal paths in three and higher dimensions, Algorithmica 33(2) (2002) 150-167.
- [6] G. Papakonstantinou, Optimal polygonal approximation of digital curves, Signal Processing 8 (1985) 131-135.
- [7] J.G. Dunham, Optimum uniform piecewise linear approximation of planar curves, IEEE Trans. Pattern Anal. Mach. Intell. 8(1) (1986) 67-75.
- [8] J.C. Perez, E. Vidal, Optimum polygonal approximation of digitized curves, Pattern Recognition Lett. 15 (1994) 743-750.
- [9] Y. Zhu, L.D. Seneviratne, Optimal polygonal approximation of digitized curves, IEE Proc.-Vis. Image Signal Processing 144 (1) (1997) 8-14.
- [10] C.-C. Tseng, C.-J. Juan, H.-C. Chang, and J.-F. Lin, An optimal line segment extraction algorithm for online Chinese character recognition using dynamic programming, Pattern Recognition Lett. 19 (1998) 953-961.
- [11] R. Nygaard, J. Husøy, D. Haugland, Compression of image contours using combinatorial optimization, Proc Int. Conf. Image Processing-ICIP'98, 1998, vol. 1, pp. 266-270.
- [12] M. Salotti, Un algorithme efficiace pour l'approximation polygonale optimale, 13<sup>ème</sup> Congrès Francophone AFRIF-AFIA de Reconnaissance des Formes et Intelligence Artificielle-RFIA'2002, Angers, France, 2002, vol. 1 pp. 11-18.
- [13] M. Salotti, An efficient algorithm for the optimal polygonal approximation of digitized curves, Pattern Recognition Lett. 22 (2001) 215-221.
- [14] M. Salotti, Optimal polygonal approximation of digitized curves using the sum of square deviations criterion, Pattern Recognition 35(2) (2002) 435-443.
- [15] P.L. Rosin, Techniques for assessing polygonal approximations of curves, IEEE Trans. Pattern Anal. Mach. Intell. 14(6) (1997) 659-666.
- [16] P.L. Rosin, Techniques for assessing of behaviour of polygonal approximations of curves, Pattern Recognition 36(6) (2003) 505-518.
- [17] U. Ramer, An iterative procedure for polygonal approximation of plane curves, Computer Graphics and Image Processing 1 (1972) 244-256.
- [18] D.H. Douglas, T.K. Peucker, Algorithm for the reduction of the number of points required to represent a line or its caricature, The Canadian Cartographer 10 (2) (1973) 112-122.
- [19] J. Hershberger, J. Snoeyink, Cartografic line simplification and polygon CSG formulæ in  $O(n \log^* n)$  time, Computational Geometry: Theory and Applications 11(3-4) (1998) 175-185
- [20] J.-S. Wu, J.-J. Leou, New polygonal approximation schemes for object shape representation, Pattern Recognition 26 (1993) 471-484.
- [21] A. Pikaz, I. Dinstein. An algorithm for polygonal approximation based on iterative point elimination, Pattern Recognition Lett. 16(6) (1995) 557-563.

- [22] T. Pavlidis, S.L. Horovitz, Segmentation of plane curves, IEEE Trans. on Comput. 23(8) (1974) 860-870.
- [23] Y. Xiao, J.J. Zou, H. Yan, An adaptive split-and-merge method for binary image contour data compression, Pattern Recognition Lett. 22 (2001) 299-307.
- [24] C.-H. Teh, R.T. Chin, On the detection of dominant points on digital curves, IEEE Trans. Pattern Anal. Mach. Intell. 11(8) (1989) 859-872.
- [25] P. Zhu, P.M. Chirlian, On critical point detection of digital shapes, IEEE Trans. Pattern Anal. Mach. Intell. 17 (1995) 737-748.
- [26] J.M. Iñesta, M. Buendia, M.A. Sarti, Reliable polygonal approximations of imaged real objects through dominant point detection, Pattern Recognition 31 (1998) 685-697.
- [27] A. Garrido, N.P. de la Blanca, M. Garcia-Silvente, Boundary simplification using a multiscale dominant-point detection algorithm, Pattern Recognition 31 (1998) 791-804.
- [28] J. Sklansky, V. Gonzalez, Fast polygonal approximation of digitized curves, Pattern Recognition 12 (1980) 327-331.
- [29] Y. Kurozumi, W.A. Davis, Polygonal approximation by the minimax method, Computer Vision, Graphics and Image Processing 19 (1982) 248-264.
- [30] B.K. Ray, K.S. Ray, A non-parametric sequential method for polygonal approximation of digital curves, Pattern Recognition Letters 15 (1994) 161-167.
- [31] P.-Y. Yin, A new method for polygonal approximation using genetic algorithms, Pattern Recognition Lett. 19 (1998) 1017-1026.
- [32] S.-C. Huang, Y.-N. Sun, Polygonal approximation using genetic algorithms, Pattern Recognition 32 (1999) 1017-1026.
- [33] S.-Y. Ho, Y.-C. Chen, An efficient evolutionary algorithm for accurate polygonal approximation, Pattern Recognition 34 (2001) 2305-2317.
- [34] H. Zhang, J. Guo, Optimal polygonal approximation of digital planar curves using metaheuristics, Pattern Recognition 34 (2001) 1429-1436.
- [35] P.-Y. Yin, A tabu search approach to the approximation of digital curves, Int. J. of Pattern Recognition and Artificial Intelligence 14 (2000) 243-255.
- [36] U.Vallone, Bidemensional shapes polygonalization by ACO, Proc. 3<sup>rd</sup> Int. Workshop on Ants Algorithms, Brussels, Belgium (2002) pp. 296-297.
- [37] P.-Y.Yin, Ant colony search algorithms for optimal approximation of plane curve, Pattern Recognition 36 (2003) 1783-1797.
- [38] K. Schroeder, P. Laurent, Efficient polygon approximations for shape signatures, Proc. Int. Conf. on Image Processing-ICIP'99, 1999, vol. 2, pp. 811-814.
- [39] J.-H. Horng, J.T. Li, An automatic and efficient dynamic programming algorithm for polygonal approximation of digital curves, Pattern Recognition Lett. 23 (2002) 171-182.
- [40] A. Kolesnikov, P. Fränti, Polygonal approximation of closed curves, 12th Scandinavian Conf. on Image Analysis-SCIA'2003, Göteborg, Sweden (2003) pp. 778-785.
- [41] G.M. Schuster, A.K. Katsaggelos, An optimal polygonal boundary encoding scheme in the rate distortion sense, IEEE Trans. on Image Processing 7(1) (1998) 13-26.
- [42] A.K. Katsaggelos, L.P. Kondi, F.W. Meier, J. Osterman, G.M. Schuster, MPEG-4 and rate-distortion-based shape-coding techniques, Proc. of IEEE 86(6) (1998) 1126-1154.
- [43] A. Kolesnikov, P. Fränti, Reduced search dynamic programming for approximation of polygonal curves, Pattern Recognition Letters 24(14) (2003) 2243-2254.
- [44] R. Bellman, Dynamic Programming, Princeton University Press, New Jersey, 1957.
- [45] National Land Survey of Finland, Opastinsilta 12 C, P.O.Box 84, 00521 Helsinki, Finland. (http://www.maanmittauslaitos.fi/)